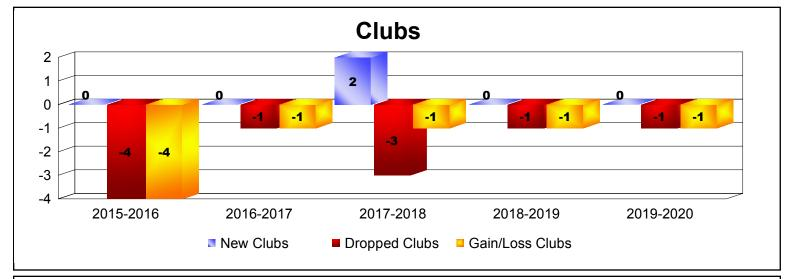
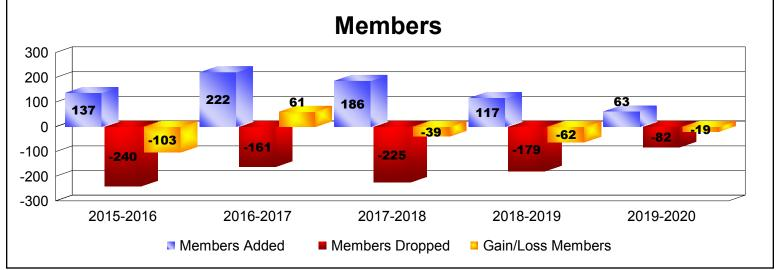
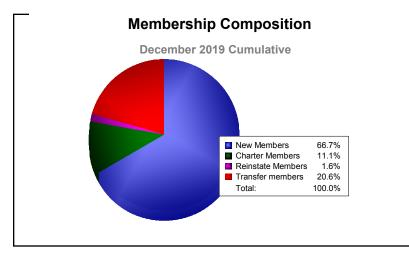
District LC 4

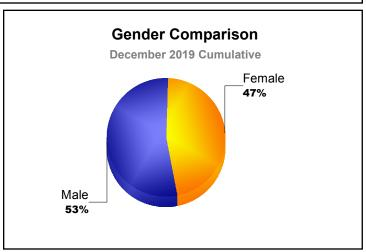
As of December 2019 Cumulative

Year	New Clubs	Dropped Clubs	Gain/ Loss Clubs	New Members	Charter Members	Reinstate Members	Transfer Members	Total Member Added	Total Members Dropped	Gain/ Loss Members
2015-2016	0	-4	-4	127	4	4	2	137	-240	-103
2016-2017	0	-1	-1	218	1	2	1	222	-161	61
2017-2018	2	-3	-1	131	50	4	1	186	-225	-39
2018-2019	0	-1	-1	111	0	3	3	117	-179	-62
2019-2020	0	-1	-1	42	7	1	13	63	-82	-19
Average	0	-2	-2	126	12	3	4	145	-177	-32









MBR0065 Page 1 of 1 1/6/2020 4:32:07AM